

date 06/29/2023

page 1 of 3

SERIES: TBLH10V-381 | DESCRIPTION: TERMINAL BLOCK

FEATURES

- 2~12 poles
- · high temperature housing
- push button clamp
- 3.81 mm pitch
- · UL safety approval
- IEC 60947-7-4 compliant





SPECIFICATIONS

parameter	conditions/description	min	typ	max	units
rated voltage (UL)	Use Group: B, D			300	V
rated current (UL)	Use Group: B, D			10	А
rated voltage (IEC)	Overvoltage Category/Pollution Degree: III/3 III/2 II/2			160 160 320	V V V
rated current (IEC)	Overvoltage Category/Pollution Degree: III/3, III/2, II/2			17.5	А
withstanding voltage	for 1 minute		1600		Vac
surge voltage				2500	V
contact resistance				20	mΩ
insulation resistance	at 500 Vdc	500			ΜΩ
operating temperature		-40		130	°C
safety approvals	UL 1059 certified, IEC 60947-7-4 compliant				
flammability rating	UL94V-0				
RoHS	yes				

SOLDERABILITY

parameter	conditions/description	min	typ	max	units
wave soldering	for maximum 5 seconds		260		°C
reflow soldering	for maximum 10 seconds (pin in paste compatible)		285		°C

PART NUMBER KEY

<u>TBLH10V - 381</u> - <u>XX</u> BK

Base Number

No. of Poles:

02 08 03 09

04 10

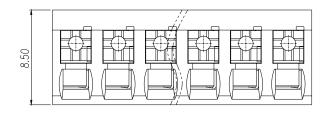
04 10 05 11 06 12

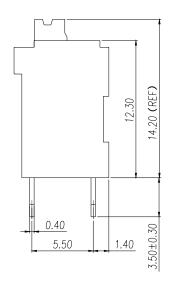
06 07

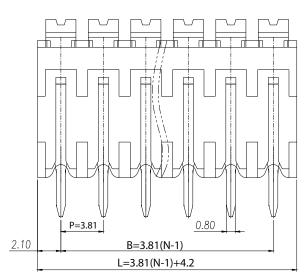
MECHANICAL DRAWING

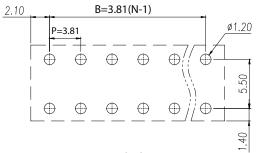
units: mm tolerance: $X \le 6.00$: ± 0.20 mm $6.00 < X \le 10.00$: ± 0.30 mm $10.00 < X \le 30.00$: ± 0.50 mm $30.00 < X \le 60.00$: ± 0.70 mm $60.00 < X \le 100.00$: ± 1.00 mm $100.00 < X \le 160.00$: ± 1.30 mm $100.00 < X \le 160.00$: ± 1.30 mm $100.00 < X \le 160.00$: ± 1.30 mm 100.00 < 1000 mm 100.000 mm 1

DESCRIPTION	MATERIAL	PLATING/COLOR
housing	LCP (UL94V-0)	black
push button	LCP (UL94V-0)	white
contacts	copper alloy	tin









WIRE ASSEMBLY							
UL IEC							
Wire Range	24~16 AWG	0.2~ 1.5 mm²					
Strip Length	7~8 mm						

Recommended PCB Layout Top View

Th	This series is constructed of single piece modules where L is the total length, P is the pitch, and N is the number of poles.										
N	02	03	04	05	06	07	08	09	10	11	12
L	8.01	11.82	15.63	19.44	23.25	27.06	30.87	34.68	38.49	42.30	46.11
В	3.81	7.62	11.43	15.24	19.05	22.86	26.67	30.48	34.29	38.10	41.91

REVISION HISTORY

rev.	description	date
1.0	initial release	06/29/2023

The revision history provided is for informational purposes only and is believed to be accurate.



CUI Devices offers a one (1) year limited warranty. Complete warranty information is listed on our website.

CUI Devices reserves the right to make changes to the product at any time without notice. Information provided by CUI Devices is believed to be accurate and reliable. However, no responsibility is assumed by CUI Devices for its use, nor for any infringements of patents or other rights of third parties which may result from its use.

CUI Devices products are not authorized or warranted for use as critical components in equipment that requires an extremely high level of reliability. A critical component is any component of a life support device or system whose failure to perform can be reasonably expected to cause the failure of the life support device or system, or to affect its safety or effectiveness.