

**date** 03/30/2023

page 1 of 4

# MODEL: SJ2-2524A-SMT-TR | DESCRIPTION: AUDIO JACK

#### **FEATURES**

- low profile
- reflow solder compatible
- surface mount





### **SPECIFICATIONS**

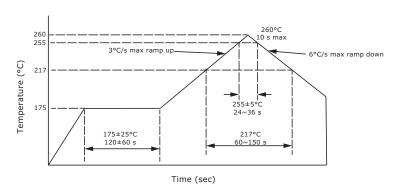
parameter	conditions/description	min	typ	max	units
rated input voltage			12		Vdc
rated input current				1	А
contact resistance				30	mΩ
insulation resistance	at 500 Vdc	100			МΩ
voltage withstand	for 1 minute			500	Vac
insertion/withdrawal force		0.3		3	kg
operating temperature		-40		85	°C
life			5,000		cycles
flammability rating	UL94V-0				
RoHS	yes				

## **SOLDERABILITY**

Note:

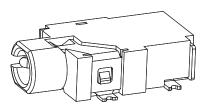
parameter	conditions/description	min	typ	max	units
reel storage	reel opened & unsused parts repacked within 2 hours: ≤30°C, ≤60% humidity reel unopened, 1 year shelf life: ≤30°C, ≤85% humidity				
reflow soldering	see reflow profile 260		°C		
drying conditions	parts removed from reel over 6 hours: bake at 40°C for 6 hours				

1. CUI Devices recommends usage of the product within 24 hours after T&R is opened. After 24 hours, CUI Devices recommends drying the parts prior to use.

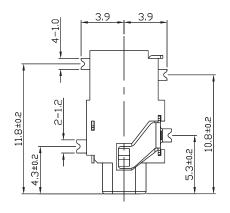


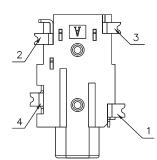
# **MECHANICAL DRAWING**

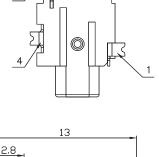
units: mm tolerance: X.X ±0.3 mm X.XX ±0.20 mm X.XXX ±0.15 mm PCB: ±0.05 mm unless otherwise specified

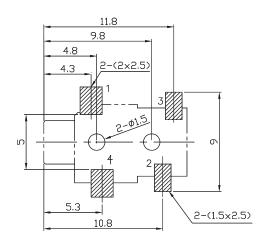


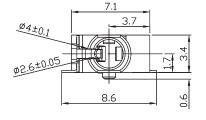
DESCRIPTION	MATERIAL	PLATING/COLOR
terminal 1	phosphor bronze t=0.20	silver
terminal 2	phosphor bronze t=0.25	silver
terminal 3	brass t=0.25	silver
terminal 4	phosphor bronze t=0.20	silver
housing	PA9T (UL94V-0)	black

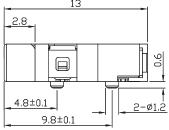




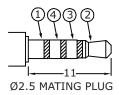








Recommended PCB Layout Top View

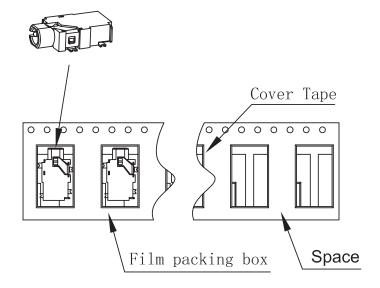


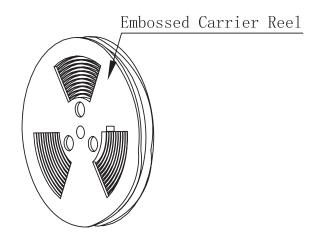
Model No.	SJ2-2524A-SMT	
Schematic	0 1 0 4 0 3	
	^o 2	
PIN		
1	sleeve	
2	tip	
3	ring 1	
4	ring 2	

## **PACKAGING**

units: mm

Reel Size: Ø330 mm Reel QTY: 1,000 pcs per reel





1 Film packing box=1×1000pcs =1000pcs

#### rev. description date 1.0 initial release 12/02/2016 1.01 added storage and drying conditions 07/21/2017 1.02 brand update 10/04/2019 discontinued models SJ2-2524D-SMT-TR, SJ2-2524B-SMT-TR, 1.03 08/18/2022 SJ2-2524C-SMT-TR & SJ2-2523D-SMT-TR; logo, datasheet style update product reengineered for improved manufacturability and production yield, see 1.04 03/30/2023 PCN for details

The revision history provided is for informational purposes only and is believed to be accurate.



CUI Devices offers a one (1) year limited warranty. Complete warranty information is listed on our website.

CUI Devices reserves the right to make changes to the product at any time without notice. Information provided by CUI Devices is believed to be accurate and reliable. However, no responsibility is assumed by CUI Devices for its use, nor for any infringements of patents or other rights of third parties which may result from its use.

CUI Devices products are not authorized or warranted for use as critical components in equipment that requires an extremely high level of reliability. A critical component is any component of a life support device or system whose failure to perform can be reasonably expected to cause the failure of the life support device or system, or to affect its safety or effectiveness.