

**date** 08/05/2022

page 1 of 4

# MODEL: CUSA-TR07-008-500-TH67 | DESCRIPTION: ULTRASONIC SENSOR

#### **FEATURES**

- · aluminum can
- IP67 rated
- · combination unit: receiver & transmitter
- high frequency





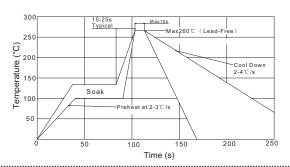


#### **SPECIFICATIONS**

| parameter             | conditions/description        | min  | typ | max  | units  |
|-----------------------|-------------------------------|------|-----|------|--------|
| type                  | transmitter/receiver          |      |     |      |        |
| operating voltage     | at 400 kHz                    |      |     | 400  | Vp-p   |
| frequency             |                               | 385  | 400 | 415  | kHz    |
| echo sensitivity      | at 0.2 m                      | 200  |     |      | mV     |
| directivity           | at -6 dB                      | 5    | 7   | 9    | degree |
| capacitance           | at 1 kHz                      | 350  | 500 | 650  | pF     |
| detectable range      |                               | 0.05 |     | 0.8  | m      |
| response time         | at 200 Vp-p, 400 kHz          |      |     | 0.29 | ms     |
| dimensions            | Ø11 x 11                      |      |     |      | mm     |
| material              | aluminum                      |      |     |      |        |
| terminal              | pins (brass with tin plating) |      |     |      |        |
| weight                |                               |      | 2.4 |      | g      |
| operating temperature |                               | -40  |     | 80   | °C     |
| storage temperature   |                               | -40  |     | 85   | °C     |
| RoHS                  | yes                           |      |     |      |        |
| IP level              | IP67                          |      |     |      |        |

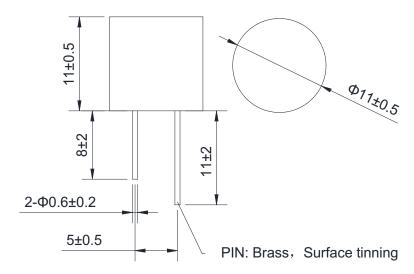
### **SOLDERABILITY**

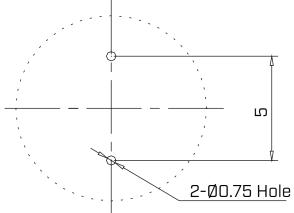
| parameter      | conditions/description | min | typ | max | units |
|----------------|------------------------|-----|-----|-----|-------|
| wave soldering |                        |     |     | 260 | °C    |



# **MECHANICAL DRAWING**

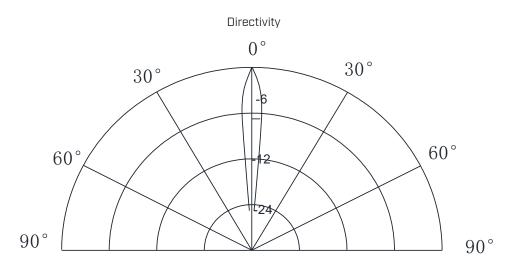
units: mm





Recommended PCB Layout Top View

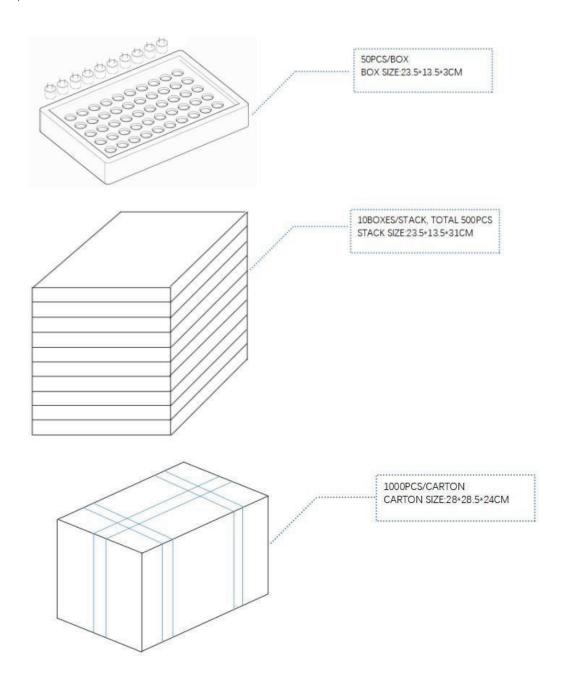
### **BEAM PATTERNS**



## **PACKAGING**

units: mm

Tray Size: 235 x 135 x 30 mm Tray QTY: 50 pcs per tray Carton Size: 280 x 285 x 240 mm Carton QTY: 1,000 pcs per carton



#### **REVISION HISTORY**

| rev. | description                  | date       |  |
|------|------------------------------|------------|--|
| 1.0  | initial release              | 05/24/2022 |  |
| 1.01 | logo, datasheet style update | 08/05/2022 |  |

The revision history provided is for informational purposes only and is believed to be accurate.



CUI Devices offers a one [1] year limited warranty. Complete warranty information is listed on our website.

CUI Devices reserves the right to make changes to the product at any time without notice. Information provided by CUI Devices is believed to be accurate and reliable. However, no responsibility is assumed by CUI Devices for its use, nor for any infringements of patents or other rights of third parties which may result from its use.

CUI Devices products are not authorized or warranted for use as critical components in equipment that requires an extremely high level of reliability. A critical component is any component of a life support device or system whose failure to perform can be reasonably expected to cause the failure of the life support device or system, or to affect its safety or effectiveness.